

# City of Rhome

City Council Meeting Draft Proposed Budget - Certified August 11, 2022

### Senate Bill 2 - Texas Property Tax Reform & Transparency Act

Went into effect in FY 2020-2021


#### Old Terminology

#### **Effective rate**

Benchmark tax rate needed to raise the same amount of revenue for operations and maintenance on new growth

#### **Rollback rate**

Limited tax-rate increase to 8% above effective rate before citizens could petition for a roll-back



#### New Terminology

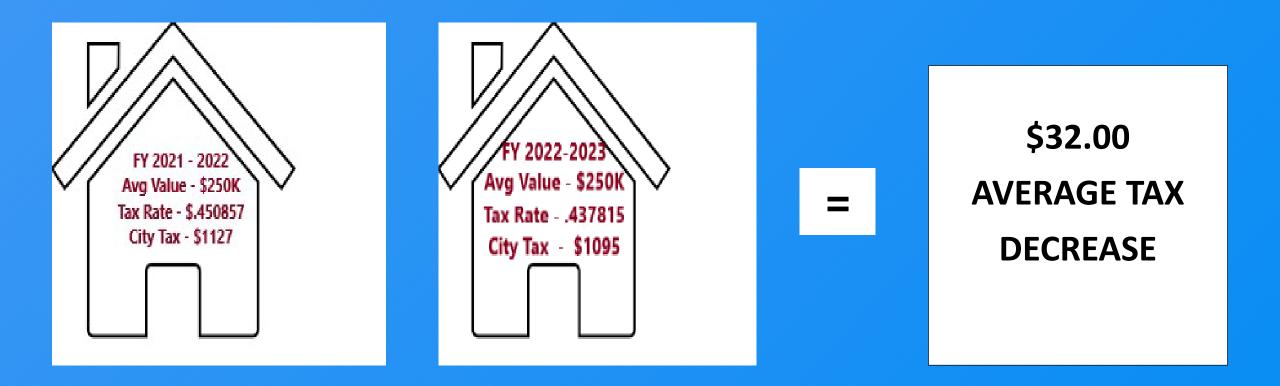


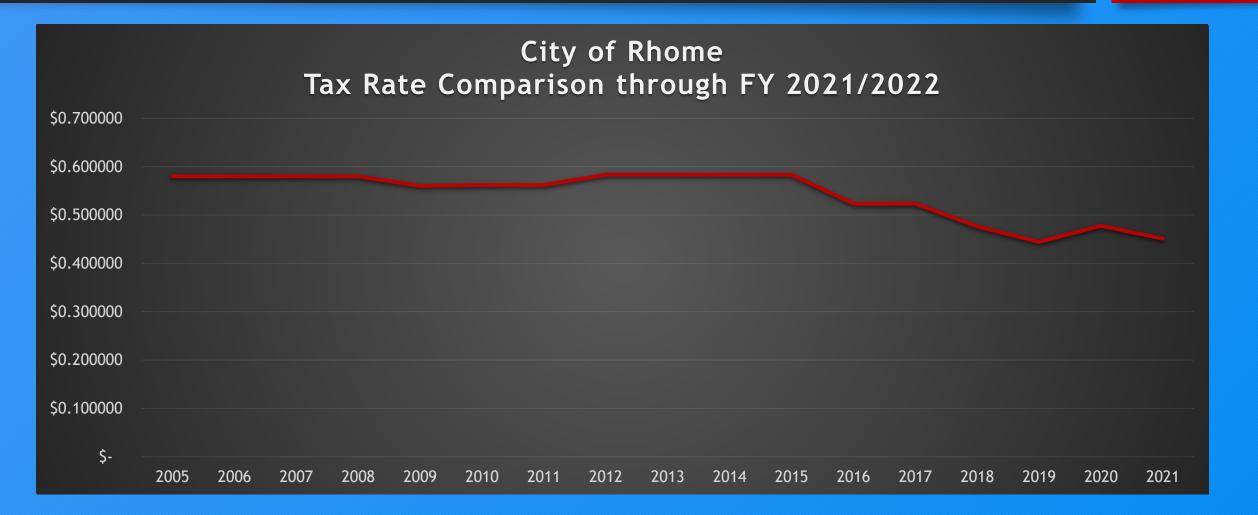


Voter Approval Rate New limit is 3.5%

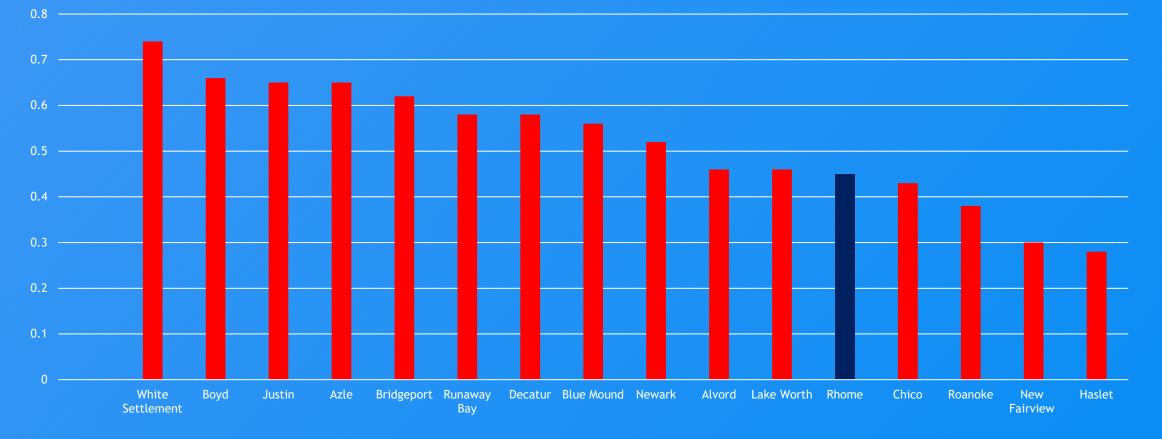
Certified Values	FY 2020-2021	FY 2021-2022	FY 2022 - 2023
Certified Taxable Value	\$167,913,921	\$183,857,461	\$224,544,595
New Improvements	\$2,964,455	\$4,668,600	\$814,041
No New Revenue Rate	\$0.498422/100	\$0.4462273/100	\$0.366258/100
Voter Approval Rate	\$494146/10	\$0.450858/100	\$0.437816/100
Proposed Tax Rate	<mark>\$.477694/100</mark>	<mark>\$0.450857/100</mark>	<mark>\$0.437815/100</mark>
VAR M&O Rate	\$0.250864/100	\$0.257667/100	\$0.225182/100
Debt Rate	\$0.226830/100	\$ 0.193190/100	\$0.212633/100

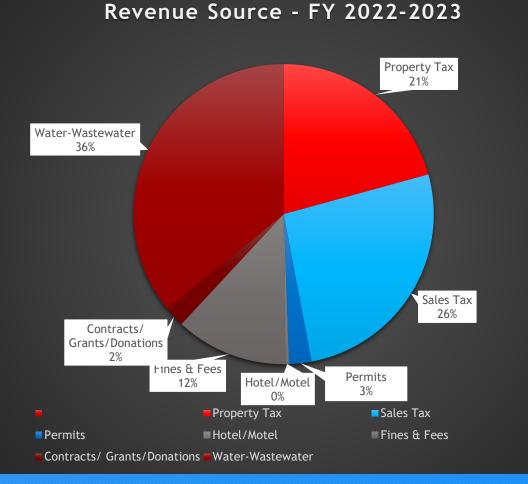






Tax Rate Comparison FY 2021-2022





#### General Fund Revenue

FY 2021-2022	FY 2022- 2023
\$2,728,469	\$3,193,837.25

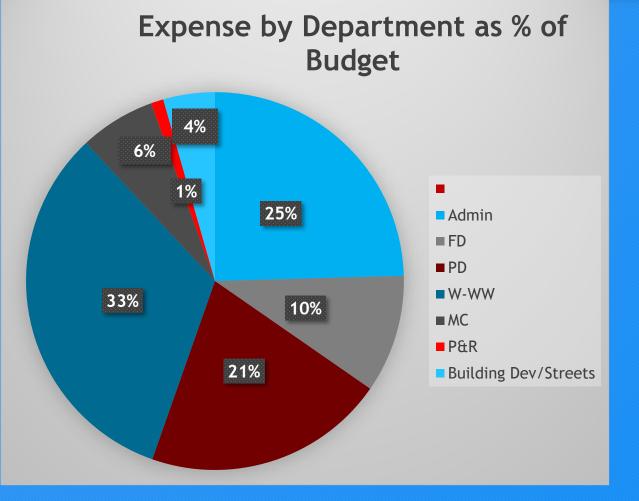
✓ Increase property values

✓ Increase sales tax revenue - increased cost of goods

#### Water/Wastewater Fund Revenue

FY 2021-2022	FY 2022-2023
\$1,588,467	\$ 1,610,603

#### ✓ RVR coming online



### **Council Priorities**

- ✓ Health & safety Facilities (\*excess sales tax FY 22)
- ✓ Retain & attract experienced professional staff
- ✓ PD Vehicle
- ✓ W/WW Equipment/Vehicles

Employee Salaries	\$ 193,143
Police - Vehicles (GovCap)	\$ 50,00
W/WW - Equip/Vehicles (GovCap)	\$ 248,000
Fire - Lockers, gear, radios	\$ 49,00

#### CITY OF RHOME: FY 2022 – 2023 DEPARTMENTAL PRIORITIES SUMMARY

DEPARTMENT	PRIORITIES	COST
All Departments	Employee Salaries – 4% increase (2% COLA/2% Merit)	\$125,643
City Administration	FTE: Building Inspector/Code	\$85,000
Police Department	Three Vehicles	APPROVED - \$50,000 annual lease/purchase
Police Department	Building Improvements	\$30,000
Police Department	FTE	PROVIDED BY RVR PD/FD AGREEMENT - \$85K
Fire Department	FTE	PROVIDED BY RVR PD/FD AGREEMENT – \$80K
Fire Department	Personal lockers for FF	\$10K
Fire Department	Bunker Gear	\$24K
Fire Department	Radios	\$15K
Municipal Court	Digitizing Court Cases	\$1,500 (Annual subscription)
Parks & Recreation	Replacement of small play ground unit and swing set Relocation two units closer to the large play unit	\$18K
TOTAL REQUESTS		\$359,143

### INCLUDED PRIORITIES: SALARY ALL DEPARTMENTS

✓ Salary: 4% - COLA and Merit

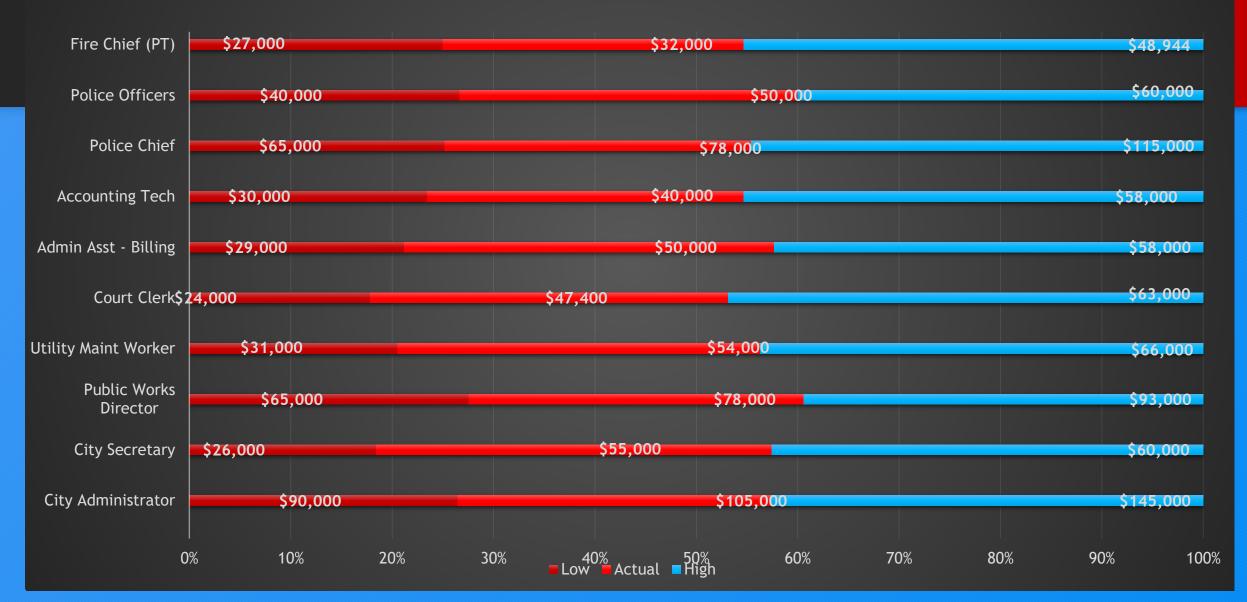
Equity Adjustments: (Based on TML Salary survey of similar City/Location)

\$ 125,643

\$ 67,500

#### TML SALARY Survey

100% of Rhome employees are paid at or below 60% of market average



### INCLUDED PRIORITIES: RHOME POLICE DEPARTMENT



#### **APPROVED**

Three patrol vehicles: \$50,000 (Lease program)

> Building improvements: \$10K

> > RVR FUNDED: Additional personnel -FTE OFFICER

### INCLUDED PRIORITIES: FIRE/EMS

#### Inside Personal Lockers: \$10,000

Firefighter Bunker Gear: \$24,000 Radio Upgrades: \$15,000

Full Time Firefighter \$50,000 + Benefits (17,000) + Overtime allotment (5,000) Total \$72,000

INCLUDED IN RVR PD/FD AGREEMENT

### INCLUDED PRIORITIES: PT to FT Fire Chief

✓ 5-Yr Plan: Included transitioning to a FT Fire Chief in FY 24 - 25

 Management: The RVR FT FF onboarding in October should have FT Fire Chief

Work Load: While the former Chief was PT; he actually worked FT.
RFR has felt the lack of coverage

✓ Net-zero Budget Impact: Funds re-allocated within line items (\$70K + Benefits)

INCLUDED PRIORITIES: RFR Vehicle Replacement

Aging Vehicles: Maintenance Costs this year alone are over \$40K

✓ Behind in the Vehicle Replacement Plan

✓ Funding Available: RVR (\$100K) and Vehicle Replacement Funds

 $\checkmark$  Order Now: Due to continuing supply chain issues (Option 1 or 2)

# 2021



#### **Apparatus Replacement Plan**

Year	10	11	12	13	14	15	16	17	18	19	20	21	22	23	24	25	26	27	28	29	30
99	-	13.9		1.					-												
21														1.19			a sta		18	1	
00																					
22																					
13							Police	-						1005		101		1			
04																					
23																		1			
08																					
24																					
13																					-
29																			1		
25	1															S.C.			a line		
	99 21 00 22 13 04 23 08 24 24 13 29	99   21   00   22   13   04   23   08   24   13   29	99	99	99   1   1     21   1   1     00   1   1   1     22   1   1   1     13   1   1   1     04   1   1   1     23   1   1   1     08   1   1   1     13   1   1   1     23   1   1   1     23   1   1   1     13   1   1   1     24   1   1   1     29   1   1   1	99   21   I   I   I     00   I   I   I   I     22   I   I   I   I     13   I   I   I   I     04   I   I   I   I     08   I   I   I   I     13   I   I   I   I     23   I   I   I   I     13   I   I   I   I     23   I   I   I   I     13   I   I   I   I     24   I   I   I   I     29   I   I   I   I   I	99   I   I   I   I     21   I   I   I   I     00   I   I   I   I     22   I   I   I   I     13   I   I   I   I     04   I   I   I   I     03   I   I   I   I     04   I   I   I   I     04   I   I   I   I     04   I   I   I   I     13   I   I   I   I     13   I   I   I   I     13   I   I   I   I     29   I   I   I   I   I	99   Image: Second se	99   Image: Constraint of the sector of th	99   1   1   1   1   1   1     00   1   1   1   1   1   1   1     22   1   1   1   1   1   1   1   1     13   1 <td< td=""><td>99  &lt;</td><td>99   90   <td< td=""><td>99   1</td><td>99 1<!--</td--><td>99   90   <td< td=""><td>99   1</td><td>99   1</td><td>99   <td< td=""><td>100   1</td><td>100 100<td>100 100</td></td></td<></td></td<></td></td></td<></td></td<>	99  <	99   90   90 <td< td=""><td>99   1</td><td>99 1<!--</td--><td>99   90   <td< td=""><td>99   1</td><td>99   1</td><td>99   <td< td=""><td>100   1</td><td>100 100<td>100 100</td></td></td<></td></td<></td></td></td<>	99   1	99 1 </td <td>99   90   <td< td=""><td>99   1</td><td>99   1</td><td>99   <td< td=""><td>100   1</td><td>100 100<td>100 100</td></td></td<></td></td<></td>	99   90   90 <td< td=""><td>99   1</td><td>99   1</td><td>99   <td< td=""><td>100   1</td><td>100 100<td>100 100</td></td></td<></td></td<>	99   1	99   1	99   99 <td< td=""><td>100   1</td><td>100 100<td>100 100</td></td></td<>	100   1	100 <td>100 100</td>	100 100

Apparatus front line service life is 15 years followed by a reserve life of 5 years for a total service life of 20 years. Chart denotes front line service life on first line for each apparatus with full color block for 15 years after initial in-service year followed by lightly shaded color block for 5 years of reserve status. Replacement year is denoted on second line for each apparatus. Replacement year represents unit in service and does not include the lead time of 6-18 months required to build out apparatus from start to finish.

### INCLUDED PRIORITIES: MUNICIPAL COURT

Building & Security

1. Portable & hand-held metal detectors: \$5,185

- 2. Shatter-proof window film:
- 3. Infrared Thermometer:

\$408 \$17

DEPARTMENT	PRIORITIES	COST				
All Departments	Employee Salaries – 4% increase (2% COLA/2% Merit)	\$125,643				
All Departments	Equity Adjustments	\$67,500				
Administration	Agenda Management System	\$4,000				
Administration	IT Network Security and Services	\$37,000				
Police Department	Four Vehicles	\$37,000 <b>APPROVED</b> <u>- (</u> 3) - \$50,000 annual lease/purchase + RVR funded (1)				
Police Department	FTE	PROVIDED BY RVR PD/FD AGREEMENT \$85k				
Fire Department	FTE	PROVIDED BY RVR PD/FD AGREEMENT - \$80k				
Fire Department	Capital Purchase: Vehicle Replacement (order only)	Funding provided by RVR (\$100K), Vehicle Replacement Funds (\$100K)				
Fire Department	Personal lockers for FF	\$10k				
Fire Department	Bunker Gear	\$24				
Fire Department	Radios	\$15				
Municipal Court	Building & Security tools	\$5,610 (Funding off-set by Restricted Revenue) through Building & Security Funds-doesn't impact budget				
Parks & Recreation	Replacement of small play ground unit and swing set Relocation two units closer to the large play unit	\$18k				
TOTAL NEW SPENDING REQUESTS		\$333,143				



### City of Rhome

#### **Description of Outstanding Bond Debt**

as of January 25, 2022

SERIES	TITLE OF ISSUE	DATED	ORIGINAL	FINAL	PRINCIPAL (& Int.)	PURPOSE
JENIES	THE OF ISSUE	DATED	PRINCIPAL	MATURITY	OUTSTANDING	FORFOSE
2019	General Obligation ( <i>voter approved</i> ) Improvement Bonds	2.1.2019	\$2,620,000	8.15.2044	\$2,550,000 (\$1,344,113)	EWWTP Improvements
2017	Tax Notes	9.1.2017	\$669,000	9.15.2024	\$257,000 (\$7562)	Various (AMR, Municipal Complex design, Outdoor warning sirens, Old School Bldg., relocation of City Hall)
2016	General Obligation ( <i>voter approved</i> ) Refunding Bonds	12.1.2016	\$1,617,000	9.15.2025	\$761,000 (\$48,677)	Refunded 2007: The 2007 CO was a refunding of 1991 GO Bond (\$562K) for Water improvements and a 2000 CO Bond (\$2.28M) for W-WW improvements
TOTAL			\$4,906,000		\$3,568,000 (\$4,968,352)	